ASCientia

Current & Emerging Trends DETECTION & DIAGNOSTICS

Contents

- Director's Message
- Rapid On-site Detection of Fish Iridoviral Disease
- A Rapid On-site Detection of Food Contaminants
- $\bigcirc 5$ Particle Filtration Efficiency of Endonasal Devices
- 08 Hypobaric Cycling in the Control of Type 2 Diabetes
- 10 "Focus' Mode of Integrated Biomarkers: A new method to evaluate the dose-effect relationship of TCM formulations
- 12 Biological Testing Domain Capabilities
- 24 Yeast Metabolites for Pest Control of Cockroaches
- 25 Anti-microbial Activity of Organic Liquid Toothpaste

Issue No. 12 (2017)

ASCientia is a combination of *ASC* (acronym for School of Applied Science) and *scientia* (Latin word for knowledge, science and skill)


Editors

Lee Poh Lian Jocelyn Tan Tze Ming Kevin

Adviser Krishnasamy Susila

Publisher

Temasek Polytechnic School of Applied Science



DIRECTOR'S MESSAGE

This year is going to be momentous with many exciting developments. School of Applied Science is proud to host **ASConference** 2017 portraying the technological advancements in different industry sectors and achievements of our domains. We have well established diagnostic capability serving the various stakeholders in analytical and bioanalytical testing which is well aligned with the conference theme of *Current & Emerging Trends: Detection & Diagnostics.*

The pace and promise of scientific research and technology development are tremendously exciting for diagnostics which has played an increasingly significant role in the early recognition, diagnosis and management of diseases. Today, we stand on the threshold of another explosion in the development of diagnostic technology that will cater to more targeted therapies together with complementary diagnostic tests. We are discerning the convergence of technology with digital health.

In precision medicine, our knowledge of the genomic aspects of health conditions is growing steadily. Molecular diagnostics are quickly becoming essential tools at every stage of the healthcare field, from discovery to R&D; to diagnosis and prognosis; to treatment selection, and to effective patient monitoring.

Informatics is another area of diagnostics that is gaining momentum as diagnostic companies move beyond generating test results. This will have applications everywhere from biopharmaceutical discovery to remote patient monitoring and population health management, ranging all the way from the clinic or individual hospital to national public health applications.

Our Centres of Excellence (COEs) and Centre of Innovation for Complementary Health Products (COI-CHP) have core lab capabilities that can provide quality and cost-effective testing services. When speed of response is important, or where on-site analysis or monitoring is needed, point-of-care testing platforms will be engaged with. Our on-going research focuses on integrating core diagnostic capabilities with broader informatics and digital heath functions to revolutionise diagnostics technology in healthcare and medicine.

"Better Tests: Better Care: Improved Diagnostics for Infectious and Non-Infectious Diseases."

We have the diagnostic capability to collaborate with you. We invite you to join our long list of industry collaborators who have already benefitted from our consultancy projects.

Partner us, make your business better.

Lee Chee Wee, PhD

Rapid On-site Detection of Fish Iridoviral Disease

Padmanabhan Saravanan, PhD Head/Centre of Innovation for Complementary Health Products

Intensification of fish aquaculture in sea-based and land-based farms to beef up the productivity, and the movement of large volume of ornamental fishes; around 1.5 billion fishes comprising ~2000 different species, exposes the fish industries to a rapid transmission of diseases. Iridoviruses (Figure 1) causes systemic diseases in fishes. They are a significant cause of mortality in more than 32 other species of cultured marine and freshwater fishes and a few species of ornamental fishes such as the Gourami species, Dwarf gourami, angel fish, guppies, platys and doctor fish.

There is a need for on-site iridoviral disease diagnostics that could potentially help in farm biosecurity risk management. The aquaculture team in Temasek Polytechnic has developed an optical immunoassay (OIA) based iridovirus detection kit "Irido-OIA" that acts as a screening tool for on-site sample processing and detection of iridoviruses in fishes.

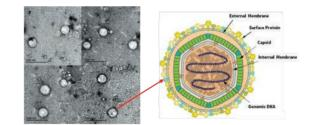


Figure 1: Electron micrograph of iridovirus isolated from sick seabass fish (left) and schematic on the structure of the virion (right)

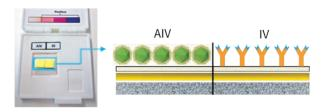


Figure 2: Optical immunoassay (OIA) device for iridovirus (left) that can detect both virus (IV) and host response (AIV) simultaneously. OIA chip test schema as shown (right)

The kit comprises sample processing (tissue and blood) gadgets. and disposable а test device that can detect both virus and host response (specific antibody response) in the same device (Figure 2). The assay works on the principle of thin film biosensor. Changes in optical thickness on chip surface due to immunobinding events alters the path of reflected light causing a distinct visible colour change from gold to purple under white light. Figure 3 depicts the user-friendly on-site sample collection, processing and detection steps that enable farm hands to do testing in less than 30 minutes. The detection sensitivity was determined to be 5x103 viral particles per millilitre of processed tissue sample. Operational advantages of the Irido-OIA kit includes it being



Figure 3: Sample preparation on-site for iridovirus detection. From left to right showing tissue collection, virus concentration, testing on OIA cassette, positive result showing purple blue colour development

field deployable, quick to detect diseases and its user-friendliness with less logistic load and visual read-out.

The developed kit could have potential advantages to the aquaculture industry in routine animal health monitoring, quarantine management, vaccine response analysis and the screening of sick fish for appropriate containment measures.



Figure 4: Iridovirus-OIA kit with sample extraction gadgets and test device



Rapid On-site Detection of Food Contaminants

Nurshahidah Ali, PhD Research Fellow/Biological Testing

Alden Toh Project Officer/Biological Testing



The increasing worldwide trend of foodborne outbreaks is a cause for concern. A lacunae exist in current testing methods in terms of 'fieldability', long analysis time and cumbersome procedures. There is a need for rapid on-site diagnostic capability to shorten screening time which will help mitigate the impact of an outbreak.

The project team has successfully developed a novel fieldable method based on Optical Immunoassay (OIA) that can concentrate and detect biological contaminants in food with a total analysis time of less than two hours. This innovative detection kit uses customised extraction tools and can detect multiple pathogens/toxins in a single test at reduced cost. Validated by DMERI, DSO National Laboratories and analysed by the Environmental Health Institute, NEA for user-friendliness and overall performance, this kit has been used in student projects to detect Staphylococcus bacteria in food samples from school canteens.

The kit is expected to enhance foodborne illnesses-related investigation for timely risk mitigation. It can also be tailored to detect a wide range of pathogens, toxins and DNA.



Figure 1: Components of the OIA biotoxin detection kit

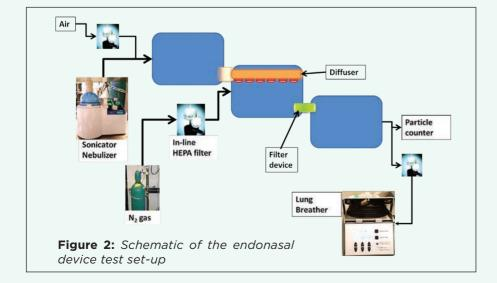
Particle Filtration Efficiency of Endonasal Devices

Exposure to pollution from air particulates has been related to a variety of health issues in humans, especially respiratory allergies. Singapore's National Environment Agency (NEA) uses standards set by the United States Environmental Protection Agency (USEPA) to gauge air quality. The pollutant standards index basically comprises of six pollutants viz. sulphur dioxide (SO2), particulate matter (called "respirable suspended particles (RSP)" or PM10, as they are 10 microns or smaller in size) and fine particulate matter (PM2.5), nitrogen dioxide (NO2), carbon monoxide (CO) and ozone (O3). PSI levels exceeding 300 is considered hazardous. The USEPA standard for 24-hour mean PM10 level and PM2.5

level is 150 μ g/m3 and 15 μ g/m3 respectively. Unhealthy range of PSI 200 and 300 values for RSP are 374.43 and 625 μ g/m3 respectively.

United BMEC has come up with a novel solution to overcome this problem by using endonasal devices PPE and City & Travel (Figure 1). PPE-type and City & Travel endonasal devices falls under Cat III and Class I Medical Device according to the European Directives 89/686 and 93/42 respectively.

ASC has built customised testing capability for endonasal devices (Figure 2) to assess the performance of particle filtration efficiency of these devices. The study was conducted using



Nurshahidah Ali, PhD Research Fellow/Biological Testing

Alden Toh Project Officer/Biological Testing

Padmanabhan Saravanan, PhD Head/Centre of Innovation for Complementary Health Products




Figure 1: Endonasal Device

simulation of hazardous PSI conditions with silicon dioxide particles representing PM10 and PM2.5 range and an artificial lung breather.

The devices demonstrated a particle filtration efficiency of 90% at high relative humidity (RH) for a PM10 range over an 8-hour period and 4-5 hours for the fine particulate range (PM 2.5). The efficiency dropped to 75% at the 8-hour time point. Difference in the fine particle filtration efficiency was observed with fine particulate range (PM2.5) at low RH.

The endonasal device PPE may perform efficiently for up to 8 hours under normal - unhealthy levels of PSI, and for up to 4 hours under a hazardous range of PSI subject to breathing resistance. The City & Travel device may perform efficiently for up to 6 hours under normal - unhealthy levels of PSI and for 2-4 hours under a hazardous range of PSI.



RED BASMATHI RICE

Healthy Eating with All Natural Wholegrain & Low Glycemic Index (GI) Rice

The FIRST and ONLY RED BASMATHI RICE

- Awarded "Higher in Whole Grains and Low in Glycemic Index" Healthier Choice Symbol (HCS) & Healthier Ingredient Symbol (HIS) by the Health Promotion Board.
- Low GI tested & certified by Glycemic Index Research Unit, Temasek Polytechnic, Singapore.





Higher in Whole

PROMOTES HEALTHY EATING



DIABETES-FRIENDLY

MAY AID IN WEIGHT MANAGEMENT

ENHANCE SPORTS PERFORMANCE



Healthy & Yummy Recipes

AceNuwara Wholegrain Red Basmathi Rice is an ALL Natural wholegrain rice variety. Filled with the wholesome goodness of nutrients, minerals, vitamins and fibre, the distinctive natural red colour pigment in the grains, a rich source of phenolic compounds, antioxidants, and anthocyanin is also beneficial in fighting free radicals in our bodies.

High GI ≥ 70 Rapid increase in blood sugar levels	White rice short grain White rice long grain (Jasmine) Brown rice (short grain)	GI 98 GI 78 GI 76
Medium GI (56 - 69) Moderate increase in blood sugar levels	Brown rice long grain Basmati white rice	GI 65 GI 64
Low GI ≤ 55 Slow increa	ase in blood sugar levels	GI 55
AceNuwara – The All Natural Wholegrain Red Basmathi Rice		
	Source: Glycen	ic Index Research Uni

Crafted tasty healthy recipes and tested Low GI - brought to you by Department of Applied Food Science & Nutrition, Temasek Polytechnic and those who believes good health through healthy food consumption. YOU ARE WHAT YOU EAT!

Visit WWW.acenuwara.com for more yummy recipes!

AceNuwara's Wholegrain Red Basmathi Rice is available at NTUC Finest & X'tra, Sheng Siong supermarkets, Prime Marts, Mahota Commune, Mustafa, Pharma Plus, Yes Natural, & other organic retail outlets. Also available on Singapore Airlines "Wholesome" Meal choices.











UNBELIEVABLY POWERFUL REMARKABLY SMALL



IT'S TIME TO SET A PINT-SIZED POWERHOUSE LOOSE IN YOUR LAB.

Meet Agilent's new, revolutionary Ultivo Triple Quadrupole LC/MS. It's packed full of the same power and accuracy you'll find in the big guys but at a fraction of the size. It's on a transformative mission to reshape expectations, reinvent capabilities, and redefine what's possible when small meets powerful.

You don't need to change the game, just how you play it. Discover remarkable at agilent.com/chem/ultivo



Hypobaric Cycling in the Control of Type 2 Diabetes

Jiang Fengli, PhD Domain Lead/Biological Testing

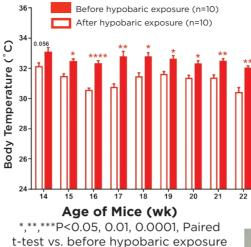
Koh Seow Wei, Valerie Section Head/Diploma in Veterinary Technology **Goh Lay Beng, PhD** Deputy Director/Skills & Enterprise Development

Type 2 Diabetes (T2D) affects nearly 5% of the worldwide population, resulting in huge economic cost. Singapore has the second-highest proportion of diabetics among developed nations. According to a report from the Ministry of Health, diabetes affects 10% of those aged between 18 and 69.

Temase

In collaboration with Kei-Y Corporation (Japan), a research team from the School of Applied Science conducted a study to test the effects of cyclical hypobaric chamber exposure in the control of T2D in mice model, a new initiative for the control of T2D. The study was based on preliminary clinical data from Japan, where human subjects, when exposed to similar cyclic hypobaric condition for a few weeks,

demonstrated improved health conditions in T2D. In this study, a high fat diet (HFD)-induced T2D mice model was used. HFDtreated mice presented a clear phenotype of significant high fasting blood glucose (FBG), demonstrating that diabetic murine model was successfully established. These animals were exposed to hypobaric cycling eight weeks after starting on HFD, using the pressure chamber supplied by Kei-Y Corporation. The preliminary results showed that hypobaric exposure, at the parameters as advised by Kei-Y (frequency: 3 min/per cycle; target altitude 1000 meters above sea level; 6 hours/per day), had no significant effects on the mean FBG and glycated haemoglobin (HbA1c) level, up to the period investigated (8-10 weeks). Nevertheless, such intervention was observed to brieflv raise bodv the temperature of the mice by about 10C and slow down the body weight gain induced by HFD (compared to controls fed



with HFD). The observed effects on body temperature and body weight gain are consistent with anecdotal human data provided by Kei-Y Corporation. Further investigations are in progress.

Figure 1: Body Temperature

This project was presented as a poster and won 2nd Prize at the 7th Asian Federation of Laboratory Animal Science Associations (AFLAS) Congress 2016 held on 7 to 11 November 2016.




Figure 2: Hypobaric Chamber



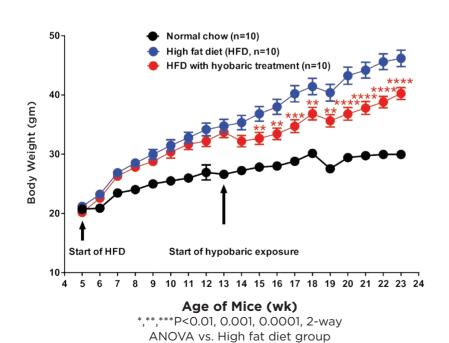




Figure 4: Body Temperature

Figure 3: Body Weight

"Focus" Mode of Integrated Biomarkers:

A new method to evaluate the dose-effect relationship of TCM formulations

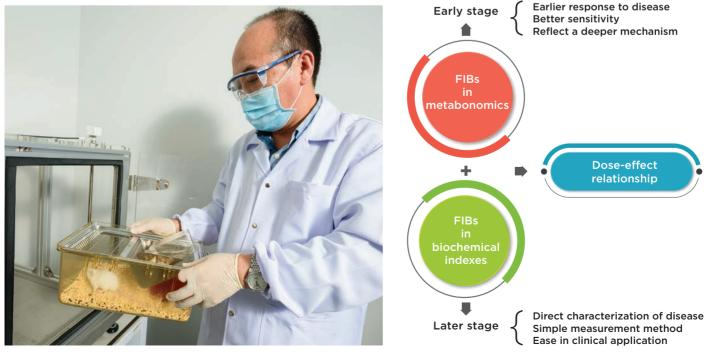
Mohamed Shirhan Bin Mohamed Atan, PhD Associate Lecturer/Agrotechnology

In past decades, substantial efforts have been made to understand the dose-effect relationship of Traditional Chinese Medicine (TCM). The main reason is that TCM has a mixture of characteristics for its multiple components.

It is difficult to accurately evaluate TCM drug efficacy because of the complexity of dose-effect analysis. To date, no specific method for exploring the TCM dose-effect relationship have been developed.

The "Focus" mode, a new tool for research on the dose-effect relationship, is able to identify potential biomarkers applicable for analysing metabolomics parameters and biochemical indexes. The "Focus" mode accurately focused on a key set of biomarkers - Focus Integrated Biomarkers (FIBs), thus avoiding a great deal of effort associated with the identification of all metabolites.

This provides a new research method for the establishment of dose-effect relationships and for further research on the pharmacodynamics mechanisms of compound medicine.



This highlights the importance of the "Focus" mode and FIBs for accurately representing the effectiveness of TCM in metabolic diseases.

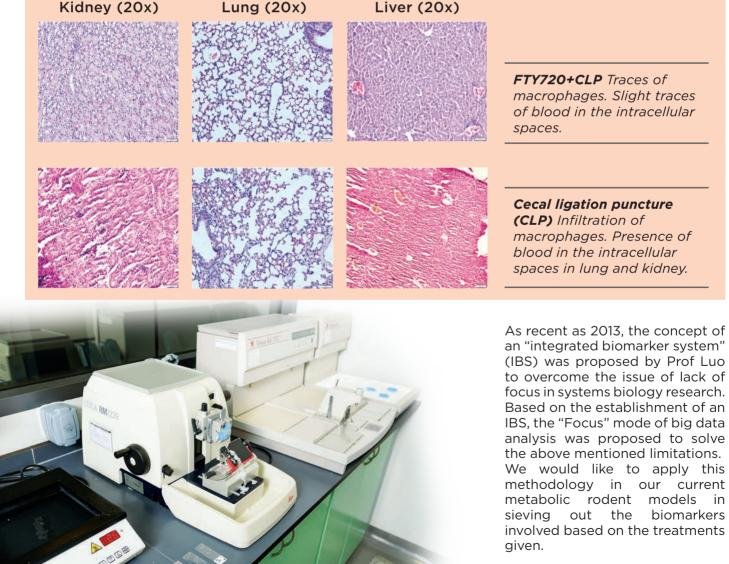
This research not only yields new insights into the evaluation of the dose-effect relationship of TCM in other cardiovascular and neurological diseases, but also provides the possibility of introducing FIBs to the analysis of Western compound medicines.

The main area of research being conducted in Temasek Polytechnic is in metabolic diseases or metabolic-related diseases. This involves testing a drug, fingolimod, FTY720 (FDA approved and prescribed to multiple sclerosis patients), bv repositioning it to treat different diseases such as sepsis. We investigated its effect on multiple organ injury in mouse cecal ligation puncture (CLP) polymicrobial sepsis model. The inflammatory markers detected are IL-β, IL-6, MCP-1, MIP-2, TNF-α. Based on the histopathological analysis, we found that the nonselective S1P agonist FTY720, reduces mortality under sepsis in the mice in a dose with no apparent adverse effects to the organs (shown below).

The other metabolic disease that we are working on is Type 2 Diabetes in a rat model using streptozotocin and fed with a high fat diet. We would be using Alpinia Oxyphylla Fructus (AOR), a TCM product used in treating diarrhoea and other related gastrointestinal syndrome in its protective effects on inflammatory status in diabetic rats.

In both models, we utilised known compounds, either western medicine or TCM products, to treat different diseases with the same therapy.

We are trying to narrow down on the known biomarkers that are involved in these metabolic diseases. We would be interested if there were any common biomarkers between these two diseases.



Biological Testing Domain - Capabilities

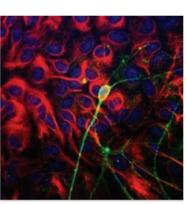
This domain offers a range of services that encompasses both *in vitro* and *in vivo* testing of biological materials and devices. Our technical experts include Clinical Microbiologists, Immunologists, Veterinarians, Molecular Biologists, Pathologists and Biochemists.

Systematic analytical and bioanalyticalapproachesincludes

toxicological, immunological and microbiological testing in *in vitro* to pre-clinical (PK/PD) and clinical (efficacy, bioavailability) studies to support our industry partners.







Immunocytochemistry staining of cells



Tissue processing for histology



Real-time PCR analysis of samples



In vitro toxicity testing in primary cells

In vitro capabilities:

- Tests for immunomodulatory, anti-inflammatory, antimicrobial, etc.
- Allerginicity/hypersensitivity testing
- Toxicity & mutagenicity response in cell cultures
- Pyrogen testing
- Biomarker analysis for immune responsiveness
- Genetic analysis
- Custom design of testing approaches
- Efficacy testing & validation of products



In vivo capabilities

- Custom experimental design & analysis
- Behavioural studies in animals
- Systemic toxicity tests acute & chronic
- Animal models can be developed for testing product performance related to:
 - o Metabolism obesity, diabetes, stroke & ischemia
 - o Inflammation rheumatoid arthritis
 - o IBS, sepsis, wound & burn model
 - o Liver cirrhosis
 - o Neuroscience sleep architecture
 - o Depression, pain, anxiety & Alzheimer's
 - o PK/PD analysis of products

Animal model for studying effects on cognition



Hypobaric treatment effect on mice

Our facilities

- Proteomics laboratory
- Cell culture facility
- Laboratory animal facility
- Biosafety containment facility

For more information, please contact:

Dr Jiang Fengli Domain Lead/Biological Testing Tel: 6780 4280 Email: fjiang@tp.edu.sg



Food safety can be measured.

A varied selection of products for controlling food safety means Testo can help you meet your HACCP requirements effortlessly – and enables you to be sure you are storing and processing food safely. Our measuring technology includes data loggers, thermometers, cooking oil testers, pH measuring instruments and lots more. From Farm to Fork, for spot checks or long-term monitoring: Testo has the right measuring instrument for every link in the production chain.



*All Measure Technology is the Authorized Distributor of Testo HACCP Certified Instruments. For information on promotion and details of the products visit our website: <u>WWW.allmeasure.com.sg</u>



All Measure Technology Pte Ltd 10 Jalan Besar #13-04 Sim Lim Tower Singapore 208787 Tel: +65 69081833 | Fax:+65 62915108

Bio Vivo TECHNOLOGIES AS

Technology for Improving Health and Welfare in Aquaculture Animals

Contact information: Kjetil Korsnes, Ph.D. E-mail: kjetil.korsnes@biovivotech.com

Office Address: STORBJØRNEN 17, 8029 BODØ, NORWAY



For over 10 years, we represent more than 20 leading life science and proteomic brands in the market with comprehensive suite of products and services in proteomic and immunology, lab equipment and instrument, cell and tissue culture, molecular biology, stem cell, biochemical and reagents, all of which cater to the research and scientific community in accelerating their research work flow.

Visit www.bio-etc.com to learn more on the products and services we offer.

We also supply:



Bio.etc Pte Ltd

a member of Revongen Corporation 192, Pandan Loop #06-05 Pantech Business Hub, Singapore 128381 T: +65 6779 4149 E: info@bio-etc.com W: www.bio-etc.com







Constant climate chamber HPP Energy efficient with Peltier technology Model sizes: 110, 260, 400 NEW, 750, 1060 NEW, 1400 NEW

Setting temperature range*: up to +70°C (HPP110 - 1060) | up to +60°C (HPP1400) Setting range humidity*: 10 to 90% rh (HPP110 - 1060) | 10 to 80% rh (HPP1400)



The highlights of the constant climate chamber HPP

- . Chamber volume of 108 to 1360 litres: with a total of six models, Memmert has the world's largest range of constant climate chambers with Peltier technology
- · Energy-saving Peltier heating/cooling system (without refrigerant)
- · Low-noise and almost vibration-free operation
- · Digitally controlled active humidification and dehumidification even at high ambient temperatures
- LED light module in two alternative colour temperatures (HPP110 HPP750)
- AtmoCONTROL software to log the appliance parameters (in compliance with the FDA as option

CO₂ Incubator ICO with TwinDISPLAY

Model sizes: 50 NEW, 105, 150, 240 Setting ranges: Temperature: +18 to +50°C | Humidity: 40 to 97% rh | CO2: 0 to 20% | O2: 1 to 20%



The highlights of the new Memmert CO₂ incubator ICO

- · Easy and thorough cleaning: round corners as the interior is deep-drawn, no further installations
- · Heated inner glass door: the appliance reaches the setpoint temperature faster, no condensation in the interior
- · Battery-buffered ControlCOCKPIT: the operating display, protocol software and CO2 control are fully functional even during a power failure
- · Visual and acoustic alarm as well as alarm notification to mobile phones if the individually adjustable temperature, CO₂, O₂, humidity ranges are exceeded
- Standard sterilisation programme: 60 minutes at 180°C (without removing the sensors)
- Reliable data logging of temperature, CO₂, O₂, humidity, open door time conforming to FDA



Solutions in Milling & Sieving

Widest range of ball mills in the world

RETSCH's comprehensive range of ball mills comprises High Energy Ball Mills, Planetary Ball Mills and Mixer Mills. Whereas the Mixer Mills are used for grinding and homogenising small sample volumes, the Planetary Ball Mills meet and exceed all requirements for fast and reproducible grinding down to the submicron range as well as mechanical alloying.

> Please contact our local sales representative at +65 6273 0898 or email us at info@its-sciencemedical.com



Planetary Ball Mill PM 100

High Energy Ball Mill

Emax

IEW/



CrvoMill





Planetary Ball Mill PM 200



MM 200



Mixer Mill **MM 400**

Planetary Ball Mill

PM 400

ITS SCIENCE & MEDICAL PTE LTD 219, Henderson Road, #11-02, Henderson Industrial Park, Singapore 159556.

Tel: +65 6273 0898 Fax: +65 6273 0810 Email: info@its-sciencemedical.com www.its-sciencemedical.com

Rapid Detection, Differentiation & Identification of Biological Agents

-= veredus

VerePLEX[™] Biosystem

Available Panels

VerePLEX

VereFluTM Identifies Influenza A & B

veredus

laboratories

veredus

VereThreatTM Identifies Cat A Biological Agents

VereMTBTM Identifies MTBC, INH-R, RIF-R & 14 NTMs

VereFeverTM Identifies Multiple Vector-borne Pathogens

VereType-ETM Identifies Multiple Pathogenic E.coli Subtypes

Veremers Identifies Middle East Respiratory Syndrome Corona Virus (MERS-CoV)

VereFoodborneTM Identifies Multiple Foodborne Pathogens

VereVetTM Identifies Multiple Avian Pathogens

Technology

The VereChip[™], developed based on the microfluidics technology, combines two time-tested technologies (Polymerase Chain Reaction (PCR) and Microarray Hybridisation) onto a Lab-on-Chip (LOC)) platform to be used in conjunction with the VerePLEX[™] Biosystem.

This integration of technologies confers the advantages of miniaturisation, multiplexing and automation to the current known methods of detection, and is applicable in the fields of clinical, bioterrorism, food and agriculture, personalised medicine and custom solutions.

For More Information

You can call or drop us an email or visit our website

- +65 6496 8600
- info@vereduslabs.com

www.vereduslabs.com







Nontoxic Nano Extraction Leader Active Pharmaceutical Ingredient (API) Provider

天然輔療健康素開發平台

美酸生技 MESOPHASE www.mesophase.com.tw

Since 2002, MesoPhase Technologies, Inc. has been an Active Pharmaceutical Ingredients (API) provider, and Eco-Extraction Leader. Based on our Patent Technology RTSES (Room Temperature Super Extraction System) and TAF certification MIAL Lab. analysis service, we provide green product development & formulation design and ingredient production to the food, nutraceutical, cosmeceutical and medicine industries.

























Smart. Consistent. Productive.

Set a new standard for quantitative accuracy, sensitivity, and reproducibility with the Thermo Scientific[™] Q Exactive[™] HF-X Hybrid Quadrupole-Orbitrap[™] mass spectrometer. The latest in our line of proven mass spectrometry systems, the Q Exactive HF-X mass spectrometer provides high quality data with the analytical robustness required for high throughput analysis of challenging protein samples. Take your most demanding analyses in biomarker discovery, biopharma characterization, or small molecule studies to a whole new level with a system you can count on.

Find out more at thermofisher.com/QExactiveHFX



© 2017 Thermo Fisher Scientific Inc. All rights reserved. All trademarks are the property of Thermo Fisher Scientific and its subsidiaries unless otherwise specified. AD64950-EN 0617M



醫療手術止血

長照醫療照護

微創手術照護

PAD MEDICAL

家庭一般照護

醫美整型照護

外出急救照護

Since 2017, Pad Medical Ltd. has been a manufacturer focusing on the global market for hemostasis and wound healing dressing products via biomaterials (eg. Chitosan, collagen etc.)

・止血急救・傷口癒合・手術止血・醫學美容・ Hemostasis first aid | wound healing | Surgical hemostasis | medical cosmetology

LOW GI - Diabetic-Friendly Chocolates

Better sensory profile in comparison to regular chocolates





Tatgu offers quality chocolate by using premium cocoa and state-of-the-art ingredients that gives the smooth sensory profile.

The chocolates are formulated with lower sugar content using 100% sugar cane derivative leading to lower Glycemic Index (GI) which allows the health-conscious to better manage blood glucose levels.

Market Opprtunities: Dramatic huge demand in product of reduced sugar, reduced fat and reduced calorie offerings.

Visit www.tatgu.com or email: sales@tatgu.com



SOLUTIONS for a wide range of science applications:

Electrophysiology | Physiology | Gene Therapy | Diabetes | Veterinary & Research Surgical Instruments | Anesthesia | Microfluidics | Metabolism | Pharmacology | Toxicology | Neuroscience | Cancer Research | Drug Discovery Safety Pharmacology | Respiratory & Pulmonary Cardiovascular | Cellular & Tissue Studies

Private Limited Private Limited www.primebioscience.com Email: info@primebioscience.com Tel: (65) 6364 0391

Yeast Metabolites for Pest Control of Cockroaches

Chan Giek Far, PhD Section Head/Diploma in Biotechnology

Cockroaches are among the most persistent pest found around the world. They are known to be second only to termites when it comes to controlling their spread in the pest control industry. In Singapore, cockroaches remain one of the most common unhygienic scavengers lurking around garbage chutes of high-rise buildings, old and dirty kitchens as well as dirty sidewalks.

At ASC, an innovative solution known as "TPest" has been formulated to control the spread of cockroaches. A natural cockroach attractant, TPest is made from yeast metabolites, molasses and rice flour. The yeast was initially isolated from fruit peels. During fermentation, the yeast produces volatile metabolites through naturally occurring biochemical reactions. These volatile metabolites are cockroach attractants, useful for luring cockroaches.

For ease of use, the formulation was developed in the form of a "cookie" (Figure 1). The TPest cookie can be placed on a sticky trap as bait to trap unsuspecting cockroaches. As shown in Figure 2, the volatiles released from TPest will attract the pest, rendering them irreversibly immobile on the sticky trap. Since the attractant and trap are biodegradable, this can then be disposed of as domestic waste. Besides cockroaches, TPest can also attract ants, lizards and rats.

In 2016, TPest won the Merit Award at the Tan Kah Kee Young Inventors' Award competition. Moving forward, the team seeks to work with an industrial partner to better develop, as well as to increase the effectiveness and shelf-life of TPest.



Figure 1: TPest in the form of a "cookie" containing yeast metabolites as attractant




Figure 2: Attraction of cockroaches to a TPest "cookie"

Anti-microbial Activity of Organic Liquid Toothpaste Alden Toh

Brushing of teeth using toothpaste is the most commonly practised form of oral hygiene. Dental caries, periodontal disease and gingivitis are prevalent worldwide. Most of the oral conditions are caused by bacteria. The success of any toothpaste lies in its ability to eliminate oral pathogens.

The aim of this study is to investigate the antimicrobial efficacy of 100% organic liquid toothpaste in in vitro selected test microorganisms. Minimum inhibitory concentration (MIC) of the products were determined by broth microdilution method. The organic liquid toothpaste and two commercial toothpaste products,

Sensodyne and Colgate; were tested against the five selected oral pathogens. Standard oral antibiotics (e.g. Chlorhexidine dihydrochloride, CHD) were used as positive controls. The lowest concentration of the toothpaste that prevents visible growth was regarded as the MIC (minimum inhibitory concentration).

Project Officer/Biological Testing

Goh Siok Kun Lecturer/Biological Testing

The study provided informative data on the organic liquid toothpaste formulation effectiveness in controlling oral pathogens compared to commercial toothpaste containing synthetic antimicrobial agents. Future direction of the project will include investigating the effects of liquid organic toothpaste on normal dental microflora.

Decreasing concentration of antimicrobial




Figure 1: Broth microdilution assay results used to determine the MIC

Temasek POLYTECHNIC | School of Applied Science

RIL

21 Tampines Avenue 1 Singapore 529757 Tel: (65) 6788 2000 | Fax: (65) 6782 5498 Email: ASchotline@tp.edu.sg | www.tp.edu.sg

